



DekaSpezial CF / DE0008474669 / 847466 / Deka Investment

Last 01/24/20251	Region		Branch			Type of yield	Туре	
721.04 EUR	Worldwide		Mixed Sectors			paying dividend Equity Fund		
■ DekaSpezial-CF ■ Benchmark: IX Aktien Welt EUF	2022		2023 2024	~~~~~	80% 70% 60% 50% 40% 30% 20% 10%	Risk key figures SRRI 1 Mountain-View Funds A A A A A Yearly Performan 2024 2023 2022 2021 2020	^	5 6 7 EDA ² 70 +27.56% +21.47% -15.99% +30.35% +7.16%
Master data			Conditions			Other figures		
Fund type	Sin	gle fund	Issue surcharge		3.75%	Minimum investment		EUR 25.00
Category		Equity	Planned administr. fee		0.00%	Savings plan		Yes
Sub category	Mixed Sectors		Deposit fees	0.12%		UCITS / OGAW		Yes
Fund domicile	Germany		Redemption charge	0.00%		Performance fee		25.00%
Tranch volume	(01/24/2025) EUR 766.	04 mill.	Ongoing charges		-	Redeployment fee		0.00%
Total volume		-	Dividends			Investment comp	any	
Launch date	7/24/1978		23.02.2024	8.93 EUR		Deka Invest Mainzer Landstrasse 16, 60325, Frankful		ka Investment
KESt report funds	Yes 24.02.2023		24.02.2023	8.32 EUR				Frankfurt am Main
Business year start		01.01.	21.02.2020		1.61 EUR	Ge		Germany
Sustainability type	-		22.02.2019	1.16 EUR		http		os://www.deka.de
Fund manager		-	24.08.2018		2.07 EUR			
Performance	1M	6	M YTD	1Y	2	2Y 3Y	5Y	Since start
Performance	+2.00%	+13.23	3% +3.05%	+28.35%	+53.9	1% +45.36%	+81.61%	+1781.89%
Performance p.a.	-			+28.26%	+24.02	2% +13.27%	+12.66%	+6.51%
Sharpe ratio	2.26	1.	68 5.52	1.98	1	.75 0.74	0.61	0.25
Volatility	11.82%	15.03	3% 11.23%	12.96%	12.23	3% 14.43%	16.48%	15.52%
Worst month	-	-1.98	3% 0.80%	-1.98%	-4.3	7% -6.87%	-13.48%	-29.93%
Best month	-	5.99	9% 3.05%	5.99%	7.4	3% 7.48%	13.09%	15.83%
Maximum loss	-1.92%	-8.11	1% -1.39%	-9.83%	-9.8	3% -15.68%	-31.72%	-
Outperformance	-		- 0.17%	+8.17%	+14.12	2% +20.06%	+26.11%	-

Germany

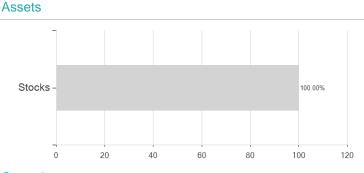
¹ Important note on update status: The displayed date refers exclusively to the calculation of the NAV.
2 Displays the Ethical-Dynamical Ratio calculated according to standard criteria. The maximum value is 100. For more information visit http://www.mountain-view.com/FER-Fonds-Rating.pdf

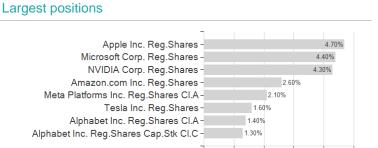




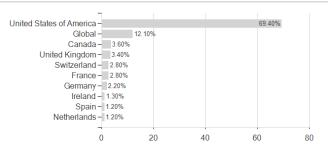
DekaSpezial CF / DE0008474669 / 847466 / Deka Investment

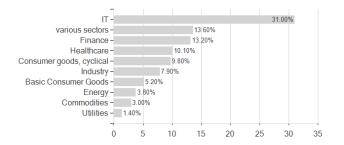






Countries Branches





0

2