



Pictet - Indian Equities - Z JPY / LU1793272953 / A2JGG6 / Pictet AM (EU)

Last 01/23/2025 ¹	Country		Branch			Type of yield	Туре	
191227.00 JPY	India		Mixed Sectors			reinvestment	Equity Fund	d
■ Pictet - Indian Equities - Z JPY ■ Benchmark: IX-Aktien Indien		~^^~~	Many of the state	M	160% 150% 140% 120% 110% 100% 90% 80% 70% 60% 50% 10% 00% -10% -20% -30%	Risk key figures SRRI 1 Mountain-View Fun A A A A Yearly Performa 2024 2023 2022 2021 2020	2 3 4 ds Rating	5 6 7 EDA ² 73 +30.68% +35.13% -3.36% +36.68% +11.88%
2021	2022		2023 2024		-40%			
Master data			Conditions			Other figures		
Fund type	Sin	gle fund	Issue surcharge		5.00%	Minimum investmen	nt	UNT 0
Category		Equity	Planned administr. fee		0.00%	Savings plan		-
Sub category	Mixed	Sectors	Deposit fees		0.07%	UCITS / OGAW		Yes
Fund domicile	Luxembourg		Redemption charge		1.00%	Performance fee		0.00%
Tranch volume	(01/23/2025) USD 74,731.60		Ongoing charges		-	Redeployment fee		0.00%
Total volume	(01/22/2025) LISD 020	mill.	Dividends			Investment com	pany	
Launch date	(01/23/2025) USD 939.45 mill. 3/26/2018						Р	ictet AM (EU)
KESt report funds	Yes					6B, rue du Fort Niedergruenewald, 222		newald, 2226, Luxemburg
Business year start		01.10.						Luxembourg
Sustainability type	-						www.am.pict	et/de/germany
Fund manager	Prashan	Kothari						
Performance	1M	6	M YTD	1Y	2	2Y 3Y	5Y	Since start
Performance	-5.36%	-3.14	% -4.57%	+20.47%	+64.50	6% +73.97%	+140.53%	+163.57%
Performance p.a.	-			+20.41%	+28.2	4% +20.27%	+19.17%	+15.24%
Sharpe ratio	-2.99	-0.	47 -2.90	1.03	1	.67 0.98	0.68	0.56
Volatility	16.86%	18.93	19.00%	17.23%	15.3	3% 17.91%	24.35%	22.30%
Worst month	-	-4.57	°% -4.57%	-4.57%	-4.5	7% -10.16%	-27.35%	-27.35%
Best month	-	3.91	% 3.91%	9.77%	9.7	7% 9.77%	12.32%	12.32%
Maximum loss	-8.30%	-10.18	-8.30%	-12.49%	-12.49	9% -18.88%	-43.82%	-
Outperformance	-		- 0.00%	-			_	-

Austria, Germany, Switzerland, Luxembourg, Czech Republic

¹ Important note on update status: The displayed date refers exclusively to the calculation of the NAV.
2 Displays the Ethical-Dynamical Ratio calculated according to standard criteria. The maximum value is 100. For more information visit http://www.mountain-view.com/FER-Fonds-Rating.pdf





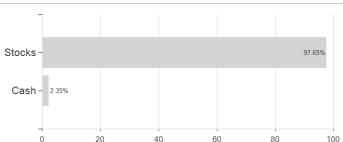
Pictet - Indian Equities - Z JPY / LU1793272953 / A2JGG6 / Pictet AM (EU)

Investment goal

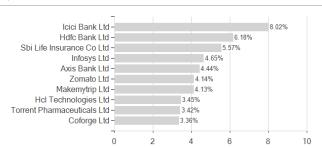
The sub-fund seeks capital growth by investing at least two-thirds of its total assets in a diversified portfolio of the shares of companies whose main business and/or registered office is in India.



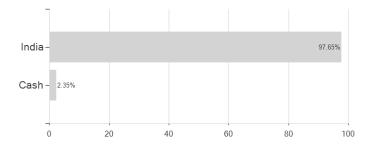




Largest positions



Countries



Branches

