



Alken Fund European Opportunities EU1d EUR / LU1164024165 / A14NC5 / AFFM

Last 01/21/20251	Region		Branch			Type of yield	Туре	
166.98 EUR	Europe		Mixed Sectors			paying dividend	Equity Fund	d
■ Alken Fund European Oppo ■ Benchmark: IX Aktien Europa			023 2024	MAN	50% 45% 40% 35% 30% 25% 20% 15% 50% -5% -10% -15% -20% -25% -30% -35%	Risk key figures SRRI 1 Mountain-View Funds A A A A A Yearly Performar 2024 2023 2022 2021 2020	A	5 6 7 EDA ² +13.77% +10.86% +7.71% +25.39% -13.37%
Master data			Conditions			Other figures		
Fund type	Sin	gle fund	Issue surcharge		3.00%	Minimum investment		UNT 0
Category		Equity	Planned administr. fee		0.00%	Savings plan		-
Sub category	Mixed	Sectors	Deposit fees		0.00%	UCITS / OGAW		Yes
Fund domicile	Luxembourg		Redemption charge 3		3.00%	Performance fee 10.0		10.00%
Tranch volume	(01/21/2025) EUR 1.49 mill.		Ongoing charges		-	Redeployment fee		0.00%
Total volume	(01/21/2025) EUR 349	.25 mill.	Dividends			Investment comp	any	
Launch date	3/	11/2015						AFFM
KESt report funds		Yes				3, Bouleva	rd Royal, 2449), Luxembourg
Business year start		01.01.						Luxembourg
Sustainability type							http://ww	/w.alken-lux.lu
Fund manager	Nicolas Walewski, Ma		V.T.D.	07		N/ 01/	->.	01
Performance	1M	61		1Y		2Y 3Y	5Y	Since start
Performance		+6.129	% +2.64%	+20.69%	+18.50	5% +36.60%	+48.45%	+50.00%
	+5.32%	10.12						
Performance p.a.	+5.32%	10.12		+20.69%	+8.90		+8.21%	+5.92%
Performance p.a. Sharpe ratio		0.6			+8.90		+8.21%	+5.92%
	-		5.33	+20.69%	+8.90	9% +10.95% 45 0.49		
Sharpe ratio	7.78	0.6	5.33 10.26%	+20.69%	+8.90	0% +10.95% 45 0.49 3% 16.79%	0.28	0.17
Sharpe ratio Volatility	7.78 11.50%	0.6	5.33 10.26% 2.64%	+20.69% 1.37 13.24%	+8.90 0. 13.93	+10.95% 45 0.49 8% 16.79% 0% -10.79%	0.28 19.89%	0.17
Sharpe ratio Volatility Worst month	7.78 11.50%	0.6 14.41 -3.30	59 5.33 % 10.26% % 2.64% % 4.45%	+20.69% 1.37 13.24% -6.90%	+8.90 0 13.93 -6.90	0% +10.95% 45 0.49 3% 16.79% 0% -10.79%	0.28 19.89% -19.82%	0.17 18.91% -19.82%

Austria, Germany, Switzerland, Czech Republic

¹ Important note on update status: The displayed date refers exclusively to the calculation of the NAV.
2 Displays the Ethical-Dynamical Ratio calculated according to standard criteria. The maximum value is 100. For more information visit http://www.mountain-view.com/FER-Fonds-Rating.pdf





Alken Fund European Opportunities EU1d EUR / LU1164024165 / A14NC5 / AFFM

Investment strategy

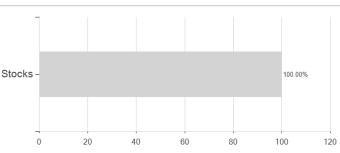
We invest in shares of European companies that are dealt in on a stock exchange and which adopted a sustainable development approach following the ESG investment policy of the Investment Manager Alken Asset Management Ltd., please refer to www.alken-am.com/esg. Voting rights are methodically exercised and there may be engagement with companies to positively influence ESG practices. We take investment decisions on the basis of our analysis of companies' financial figures and management conditions. This analysis allows us to buy companies that are likely to experience an increase in their value or companies whose share price is undervalued in comparison to their intrinsic value.

Investment goal

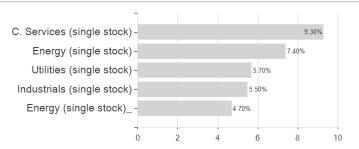
We aim to provide you with an increase in your capital over the long term. This Sub-Fund is promoting environmental and/or social characteristics as per Article 8 of Regulation (EU) 2019/2088 (SFDR).

Assessment Structure

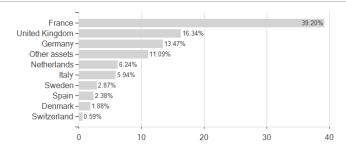




Largest positions



Countries



Branches

